



### Daily Market News 每日市場消息

## **Daily Market News**

12<sup>th</sup> November, 2019

- The Dow Jones Industrial Average rose 10.25 points, or 0.04%, to 27,691.49, while the NASDAQ composite fell 11.04 points, or 0.13%, to 8,464.28.
- Most US stocks fell amid concern that China and the US are struggling to get an initial trade deal done. Boeing Co. rallied after saying that it may resume 737 Max deliveries next month, which helped erase losses on the Dow Jones Industrial Average.
- The British pound outperformed most of the major currencies amid optimism UK prime minister Boris Johnson's chances of securing an election victory have strengthened.
- The UK's economy posted a 0.3% quarterly growth between July and September, avoiding a second straight quarter of contraction. However, the figures were weaker than expected. The year-on-year figures were the weakest in almost a decade. GDP contracted in both August and September. It indicates the economy was losing strength as it entered the fourth quarter. It also explains why two Bank of England officials push for an interest-rate cut last week.
- Some economists projected that the Reserve Bank of New Zealand will cut its official cash rate by 25 basis points to 0.75% on Wednesday as such act can help to boost economic growth and revive inflation. Investors were pricing a 60% chance of a cut according to swaps data on Monday.
- US Federal Reserve chairman Jerome Powell testifies before Congress will be started on Wednesday.
- Global oil demand may peak within the next 20 years, according to an assessment included in the prospectus for Saudi Aramco's initial public offering, suggesting views are slowly changing in the world's largest oil producer where officials long dismissed the notion as overblown.

Date	Time	Country	Event	Period	Survey	Previous
11/12	17:30	UK	ILO Unemployment Rate	Sep	3.9%	3.9%
11/13	09:00	NZ	RBNZ Official Cash Rate	11/13	0.75%	1.00%
11/13	17:30	UK	CPI (MoM)	Oct	-0.1%	0.1%
11/13	21:30	US	CPI (MoM)	Oct	0.3%	0.0%
11/14	08:30	AU	Unemployment Rate	Oct	5.2%	5.2%
11/14	10:00	CN	Retail Sales (YoY)	Oct	7.8%	7.8%
11/14	17:00	UK	Retail Sales Ex Auto Fuel (YoY)	Oct	3.4%	3.0%
11/14	18:00	EC	GDP SA (QoQ)	Q3	0.2%	0.2%
11/15	18:00	EC	CPI (MoM)	Oct	0.2%	0.2%
11/15	21:30	US	Retail Sales Advance (MoM)	Oct	0.2%	-0.3%
11/15	22:15	US	Industrial Production (MoM)	Oct	-0.4%	-0.4%
11/18	23:00	US	NAHB Housing Market Index	Nov	72	71
11/19	08:30	AU	RBA Minutes of Policy Meeting	Nov		
11/19	21:30	US	Housing Starts (MoM)	Oct	4.7%	-9.4%

#### Upcoming Key Economic Data

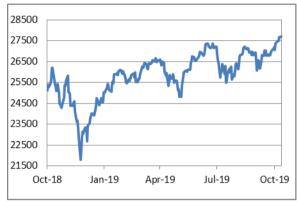
Source: Bloomberg

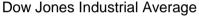


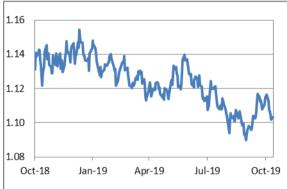


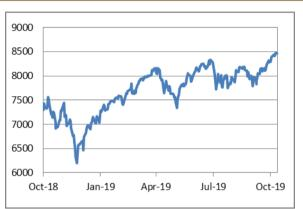
# Daily Market News 每日市場消息

## **Historical Performance**

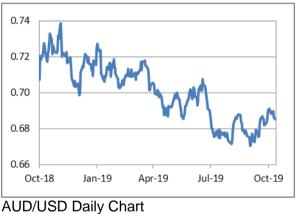












EUR/USD Daily Chart

Source: Bloomberg

# Stock Highlights

Stock Name	Stock Code	Previous Closing Price	52- Week High	52-Week Low	Daily Price Change (%)	Year-to- date Price Change (%)
HSBC Holdings	0005	59.00	70.50	55.30	-1.75%	-8.95%
НКЕХ	0388	246.20	286.20	216.20	-3.07%	+8.65%
Tencent Holdings Ltd.	0700	323.00	400.40	259.98	-1.28%	+2.87%
China Construction Bank	0939	6.27	7.21	5.55	-3.09%	-2.94%
Ping An	2318	92.20	98.00	65.95	-2.02%	+33.33%

Source: Bloomberg





#### Daily Market News 每日市場消息

The information contained in this website is provided by The Bank of East Asia, Limited ("BEA") and is not intended as an offer or solicitation for the purchase and sale of any securities. The securities as listed above are random selections among all stocks as listed in The Stock Exchange of Hong Kong Limited. The contents hereof are intended for information purpose only, and may be subject to change without further notice. The information in this website is based upon information. which BEA considers reliable, but accuracy or completeness is not guaranteed. The information in this website does not take into account of the objectives, financial situation or needs of any particular investor. The information is not recommendation of BEA or its affiliates. BEA, any of its officers or employees will not accept any responsibility or liability whatsoever for any use of or reliance upon any information contained in this website. BEA along with its affiliates and/or persons associated with any of them may from time to time have interests in the securities mentioned in this website. BEA, its directors, employees, associates, subsidiaries and/or affiliates may have positions in, and may effect transactions in securities mentioned herein and may also perform or seek to perform broking, investment banking and other banking services for these companies. Past performance does not guarantee future results. Certain high-volatility investments can be subject to sudden and large falls in value that could equal the amount invested. Investors should therefore, before investing based on the information contained in this website, consider its appropriateness, having regard to their objectives, financial situation and needs. The information contained in this website is not directed to, or intended for distribution to or use by, any person or entity who is a citizen or resident of, or located in, any locality, state, country or other jurisdiction, where such distribution, publication, availability or use would be contrary to law and regulation of that jurisdiction or which would subject BEA, its directors, employees, associates, subsidiaries and/or affiliates to any registration or licensing requirement within such jurisdiction. The English version of this website may not be a complete translation of its Chinese version.

Issued by The Bank of East Asia, Limited 東亞銀行有限公司刊發