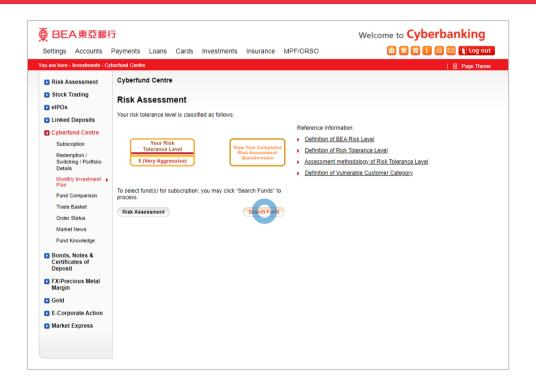


- Log in Cyberbanking with i-Token
 - Go to "Investment" > "Cyberfund Centre" and then "Monthly Investment Plan"
 - · Select "Agree" to the Disclaimer
- Select "Search Funds"
- Enter search criteria(s) and select "Search"
 - Select a fund and "Proceed"
- "Agree" to the Risk Disclosure
- Enter your "Monthly Investment Amount"
 - Tick the acknowledgement checkbox and select "Execute"
- Review the transaction details, tick the declaration checkboxes and select "Execute"
- Your transaction is submitted





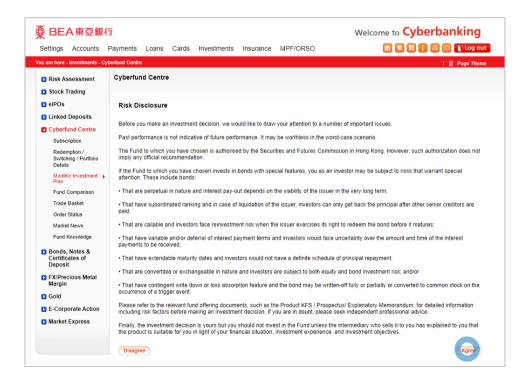
- Log in Cyberbanking with i-Token
 - Go to "Investment" > "Cyberfund Centre" and then "Monthly Investment Plan"
 - Select "Agree" to the Disclaimer
- Select "Search Funds"
- Enter search criteria(s) and select "Search"
 - Select a fund and "Proceed
- "Agree" to the Risk Disclosure
- Enter your "Monthly Investment Amount"
 - Tick the acknowledgement checkbox and select "Execute"
- Review the transaction details, tick the declaration checkboxes and select "Execute"
- Your transaction is submitte





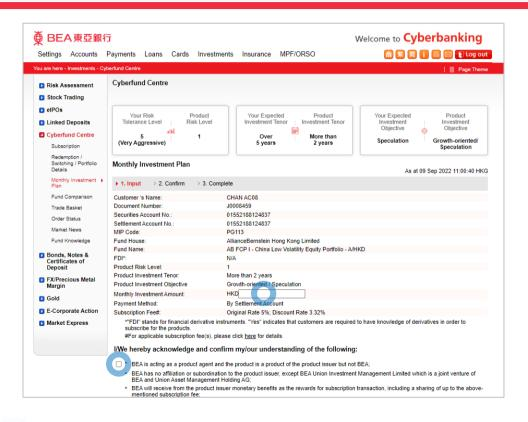
- Log in Cyberbanking with i-Token
 - Go to "Investment" > "Cyberfund Centre" and then "Monthly Investment Plan"
 - · Select "Agree" to the Disclaimer
- Select "Search Funds"
- Enter search criteria(s) and select "Search"
 - Select a fund and "Proceed"
- "Agree" to the Risk Disclosure
- Enter your "Monthly Investment Amount"
 - Tick the acknowledgement checkbox and select "Execute"
- Review the transaction details, tick the declaration checkboxes and select "Execute"
- Your transaction is submitte





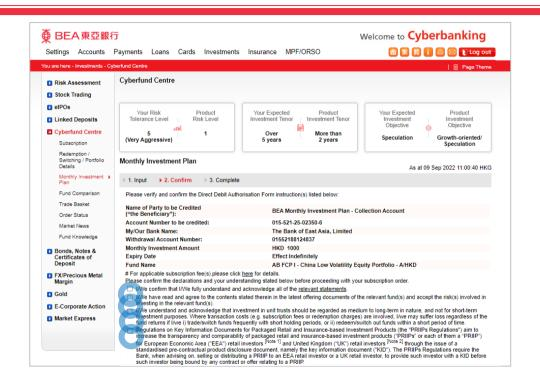
- Log in Cyberbanking with i-Token
 - Go to "Investment" > "Cyberfund Centre" and then "Monthly Investment Plan"
 - · Select "Agree" to the Disclaimer
- 2 Select "Search Funds"
- Enter search criteria(s) and select "Search"
 - Select a fund and "Proceed"
- "Agree" to the Risk Disclosure
- Enter your "Monthly Investment Amount
 - Tick the acknowledgement checkbox and select "Execute"
- Review the transaction details, tick the declaration checkboxes and select "Execute"
- Your transaction is submitte





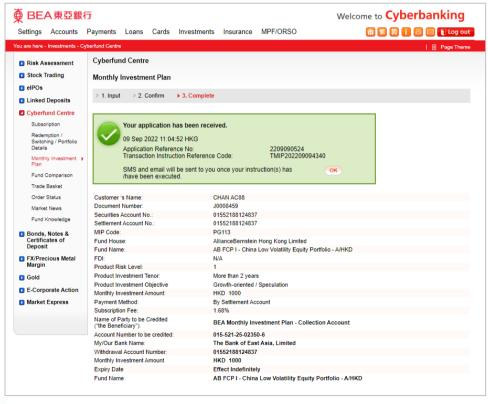
- Log in Cyberbanking with i-Token
 - Go to "Investment" > "Cyberfund Centre" and then "Monthly Investment Plan"
 - Select "Agree" to the Disclaimer
- 2 Select "Search Funds"
- Enter search criteria(s) and select "Search"
 - Select a fund and "Proceed"
- "Agree" to the Risk Disclosure
- Enter your "Monthly Investment Amount"
 - Tick the acknowledgement checkbox and select "Execute"
- Review the transaction details, tick the declaration checkboxes and select "Execute"
- Your transaction is submitte





- Log in Cyberbanking with i-Token
 - Go to "Investment" > "Cyberfund Centre" and then "Monthly Investment Plan"
 - · Select "Agree" to the Disclaimer
- Select "Search Funds"
- Enter search criteria(s) and select "Search"
 - Select a fund and "Proceed"
- "Agree" to the Risk Disclosure
- Enter your "Monthly Investment Amount"
 - Tick the acknowledgement checkbox and select "Execute"
- Review the transaction details, tick the declaration checkboxes and select "Execute"
- Your transaction is submitted





- Log in Cyberbanking with i-Token
 - Go to "Investment" > "Cyberfund Centre" and then "Monthly Investment Plan"
 - Select "Agree" to the Disclaimer
- 2 Select "Search Funds"
- Enter search criteria(s) and select "Search"
 - Select a fund and "Proceed"
- "Agree" to the Risk Disclosure
- Enter your "Monthly Investment Amount
 - Tick the acknowledgement checkbox and select "Execute"
- Review the transaction details, tick the declaration checkboxes and select "Execute"
- Your transaction is submitted

